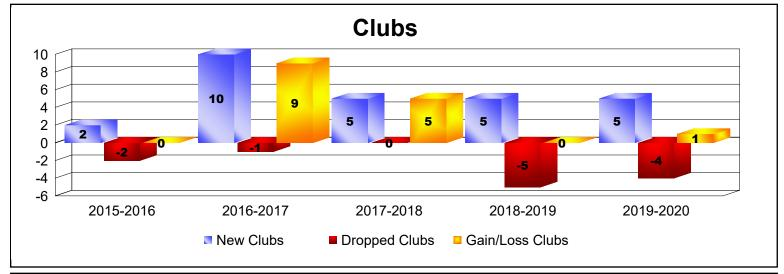
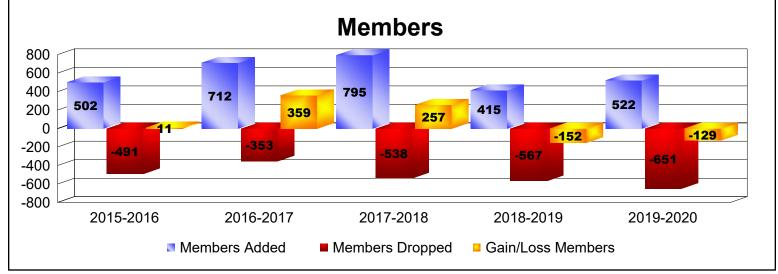
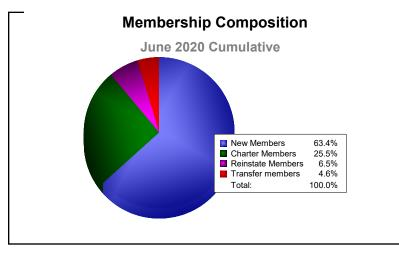
District 354 A

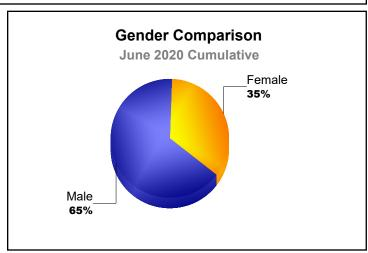
As of June 2020 Cumulative

Year	New Clubs	Dropped Clubs	Gain/ Loss Clubs	New Members	Charter Members	Reinstate Members	Transfer Members	Total Member Added	Total Members Dropped	Gain/ Loss Members
2015-2016	2	-2	0	360	97	44	1	502	-491	11
2016-2017	10	-1	9	443	249	17	3	712	-353	359
2017-2018	5	0	5	572	207	16	0	795	-538	257
2018-2019	5	-5	0	272	121	20	2	415	-567	-152
2019-2020	5	-4	1	331	133	34	24	522	-651	-129
Average	5	-2	3	396	161	26	6	589	-520	69









MBR0065 Page 1 of 1 7/7/2020 3:43:57AM